OFFICES - AUSTRALIA

NSW - Sydney (HEAD OFFICE)

Tel: +61 2 9898 8686 VIC/ TAS - Melbourne

Tel: +61 3 9764 1211

WA - Perth

Tel: +61 8 9273 1900

QLD - Brisbane

Tel: +61 7 3299 9900

SA/ NT - Adelaide

Tel: +61 8 8244 6000

ACT Distributor

Tel: +61 2 6280 6476

OFFICES - OVERSEAS

Waterco USA Augusta, USA

Tel: +1 706 793 7291

Waterco Canada

Longueuil, Qc, Canada Tel: +1 450 748 1421

Waterco (Europe) Limited

Sittingbourne, Kent. UK Tel: +44(0) 1795 521 733

Waterco France

SAINT PRIEST, France Tel: +33 (0)4 72 79 33 30

Waterco (NZ) Limited

Auckland. New Zealand

Tel: +64 9 525 7570

Waterco (C) Limited Guangzhou, China

Tel: +8620 3222 2180

Waterco (Far East) Sdn. Bhd. Selangor, Malaysia

Tel: +60 3 6145 6000

PT Waterco Indonesia

Jakarta, Indonesia

Tel: +62 21 4585 1481

Waterco International Pte Ltd

Singapore

Tel: +65 6344 2378





AWARNING

This equipment must be installed and serviced by a qualified technician. Improper installation can create electrical hazards which could result in property damage, serious injury or death. Improper installation will void the warranty.



Notice to Installer

This manual contains important information about the installation, operation and safe use of this product. Once the product has been installed this manual must be given to the owner / operator of this equipment.











Table of GOOD TO THE STATE OF T

SAFETY INFORMATION	UC
INTRODUCTION	01
INSTALLATION	02
PLUMBING CONNECTION	02
FILTER MAINTENANCE	03
FLUSHING OUT THE SEDIMENT CHAMBER	03
WARRANTY	03
TECHNICAL SPECIFICATION	04
DIMENSIONS	04
EXPLODED DIAGRAM	05

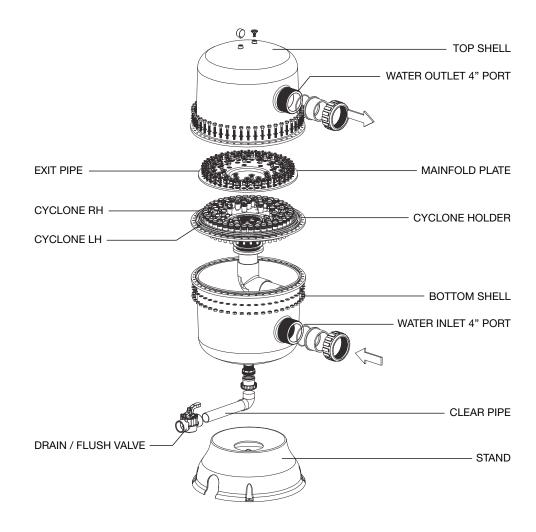
SAFETY INFORMATION

- MultiCyclone 70XL is designed to work with water at temperatures greater than 0°C and less than 45°C. The filter should never be operated outside of these temperatures or damage may occur.
- 2. The installation should be carried out in accordance to the safety and the specific instructions for each facility.
- Any modification of the filter requires the prior consent from Waterco. Original replacement
 parts and accessories authorized by the manufacturer ensure a high level of safety. Waterco
 assumes no liability for the damage and injuries caused by unauthorised replacement parts and
 accessories.
- 4. The user should make sure that the installation is carried out by qualified authorised persons and that these persons have first carefully read the following instructions.
- 5. The operating safety of the filter is only guaranteed if the installation and operation instructions are correctly followed.
- In the event of defective operation or fault, contact Waterco or its nearest authorised service agent.
- 7. To reduce the risk of injury, do not permit children to use this product unless they are closely upervised at all times.
- 8. Incorrectly installed equipment may fail, causing severe injury or property damage.

INTRODUCTION

MultiCyclone 70XL is capable of saving water and reducing filter maintenance.

The MultiCyclone 70XL works on the basis of centrifugal water filtration. There are no moving parts to wear and tear, and no filter media to clean or replace.



Incoming water is guided by a diverter plate so that it enters multiple hydro cyclones tangentially generating a strong centrifugal effect. This spins the sediment out to the hydro cyclone's wall and then spirals it down to the sediment chamber, while the cleansed water spirals upwards.

The accumulation of sediment can be visibly monitored through the MultiCyclone 70XL's clear sight glass. The MultiCyclone 70XL is cleaned by simply opening the purge valve.

MultiCyclone 70XL is ideal as a pre-filter to extend the life of your existing filter.

- Save Water
- Reduce backwash frequency.

Please Note: The MultiCyclone 70XL is designed to filter sediment that is heavier than water; floating debris cannot be filtered out by centrifugal filtration.

INSTALLATION

Be sure to comply with the local plumbing codes. The filter may be plumbed into a drinking water system and would, therefore be subject to whichever local regulations that may apply.

Be sure that all provisions for wastewater disposal meet local, state or national codes. Do not discharge water where it will cause flooding or damage.

If the incoming water pressure is higher than the maximum operating pressure of 350kPa /3Bar /50psi, a Pressure Regulating Valve (PRV) must be installed upstream of the filter inlet.

The PRV should be set to 90% of the maximum operating pressure of the tank.

If the incoming water flow is less than the filter's minimum flow requirements, the filter's filtration efficiency will be affected, please consult Waterco.

MultiCyclone 70XL Recommended Operational Flow Rates

Minimum flow rate: 36m³/hr (158.5 GPM)

Maximum flow rate: 96m³/hr (422.3 GPM)

PLUMBING CONNECTION

1. Connect the outlet from your pump to the inlet of the MultiCyclone 70XL.

Glue the plumbing to the Barrel unions and Allow 24 hours for glue (solvent) to set. Ensure solvents are not excessively applied to fittings as this could run into o'rings and create sealing problems. Screw the barrel union on to the inlet of your MultiCyclone 70XL and hand tighten.

2. Connect from the outlet of the MultiCyclone 70XL to the inlet of your filter.

Glue the plumbing to the Barrel unions and Allow 24 hours for glue (solvent) to set. Ensure solvents are not excessively applied to fittings as this could run into o'rings and create sealing problems. Screw the barrel union on to the outlet of your MultiCyclone 70XL and hand tighten.

3. Connect to Waste Line.

Glue the plumbing from the Sediment Purge Valve to your waste line.

4. Turn on pump.

Be sure to check that there are no leaks from the connectors. If required, tighten by hand,

FILTER MAINTENANCE

The Multycyclone 70XL is cleaned when the clear pipe is 3/4 full of sediment. 70XL's clear pipe. The MultiCyclone 70XL is cleaned following the flushing out procedure.

FLUSHING OUT THE SEDIMENT CHAMBER

Procedure to purge the Multicyclone 70XL:

- 1. Open 2 way valve whilst pump running
- 2. Allow sediments to be flush out from sediment chamber
- 3. Visually inspect clear pipe
- 4. If clear pipe is free of debris close 2 way valve.

WARRANTY

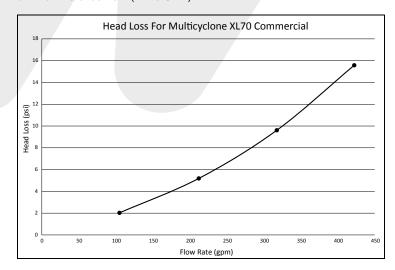
MultiCyclone 70XL is covered by a 2 warranty.

For more information please refer to the Waterco "Warranty Terms & Conditions" booklet. With our on going commitment to quality products and service Waterco Limited reserves the right to alter the product in any manner and at any time without prior warning.

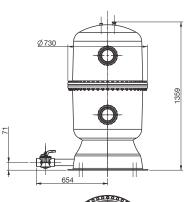
This information is to the best of our knowledge, accurate at the time of printing. Any recommendations or suggestions are made without warranty and without prejudice, since the use of our product is beyond our control.

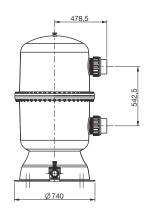
TECHNICAL SPECIFICATION

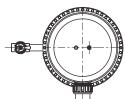
Pressure Rating: 350kPa / 3bar /50psi Minimum Flow Rate: 36m³/hr (158.5 GPM) Maximum Flow Rate: 96m³/hr (422.3 GPM)



DIMENSIONS







EXPLODED DIAGRAM

NO	DESCRIPTION	QTY
40	Butyl Tape 6x17mmx10m	30cm
(b) 39	Oring Jointed 4"m/Cyclone L=1900mm	1
38	Base Multicyclone 4"	1
37	Waterco 50/65mm 2 Way Valve	1
36	Pipe PVC Clear 2" SCH40 Length 20" (NSF)	1
35	Elbow 90Deg 2" Clear PVC SCH40 (NSF)	1
34	Pipe 2" x 6m SCH40 NSF	65cm
33	B/U P/End Slip/Slip 50mm Black	1
32	T/L Lock Nut 50mm New Black	1
31	B/U Threaded End Thrd/ Thrd 50mm Black	1
30	O Ring 50mm B/U Nitrile	2
29	Air Relief Valve New Style Blk	1
28	O Ring 100mm B/U Nitrile	2
27	Nut Hex Long M10x45mm SS304	48
26	Spring Washer M10 SS304	48
25	Washer M10 OD=30 Thickness 2.5 SS304	96
24	Screw Hex M10x110mm SS304	48
23	Hexagon Bolt M6*35 SS304	60
22	Washer M6 Flat SS304	60
21	O Ring 20*2.0	70
20	O Ring BS009	60
19	O Ring 27*2.0	140
18	O Ring BS392	1
17	Spigot Multi Cyclone 4"	70
16	O Ring Jointed Dia9 4"M/Cyclone L=2023mm	2
15	Bulkhead Lock Nut 100mm Black	1
14	Locking Nut 100mm 4"M/Cyclone	2
13	Barrel Union Plain End 100mm Black	2
12	Rubber Washer 4" Cyclone	1
11	Male Valve Socket 4" BSPT 11TPI ASTM (NSF)	1
10	Elbow 100mm Black BS	1
9	Pipe 4" Ansi x 6m SCH80 NSF	37cm
8	Bulkhead Body 100mm 4" L=93mm	1
7	Gasket 100mm Bulkhead	2
6	Cone Cyclone Standard RH	20
5	Cone Cyclone Standard LH	50
4	Manifold Plate Multicyclone 4"	1
3	Bottom Shell Multicyclone 4" G	1
2	Cyclone Plate Multicyclone 4" G	1
1	Top Shell Multicyclone 4" G	1

